


NEURTEK S.A. T. +34 943 82 00 82 info@neurtek.com www.neurtek.com



Sophie and Eric Martino, Managers

60 years experience and even more innovation

AMY RHEOLOGY is a family-owned and -run company that has become the French leader in the rheometer and viscometer market; in 2015, the company is celebrating its 60th birthday. Established by Jean Lamy in 1955, the firm was taken over by his daughter, Danielle Lamy in 1986, then by his grandchildren, Sophie and Eric Martino in 2006, whose takeover marks the completion of a process initiated in the early 90s: for nearly 10 years, LAMY RHEOLOGY has been manufacturing its entire range of products in this way.

The firm, from the Rhône-Alpes, is the only French manufacturer of rheometers and viscometers. It takes advantage of being "Made in France", not for its label, but for its real quality ethics. Generation after generation, it has stayed true to this course of action and because of this the company has established itself as a key player in the industry, recognised for the team's commitment.

"Customer's needs first": this win-win principle acts as a common thread guiding all that is done by the Research and Development team. R&D is particularly prolific which, in 2015, LAMY RHEOLOGY's year of innovation, sees the introduction of a brand new range of the latest generation rheometers and viscometers. More ergonomic and stylish with touchscreens and even more features... Take a look through and find out for yourself!

LAMY RHEOLOGY is ISO 9001 certified



Innovations in 2015



TOUCH & DESIGN

LAMY RHEOLOGY IS PROUD TO PRESENT OUR NEW TOUCH SCREEN RANGE.

This major innovation is the start of a new era for our range of instruments. All of our viscometers, rheometers and texture analyzer now come with a 7" colour touchscreen. We came up with this range's new design for you and its compact size means you can optimise your work space. Discover our entire product line, which can be used for a wide range of applications to meet your specific needs ■



LR HIGH SENSITIVITY

LAMY RHEOLOGY'S NEW TOUCHSCREEN VISCOMETERS AND RHEOMETERS ARE AVAILABLE IN LR VERSION.

These models have high sensitivity to torque and integrate both

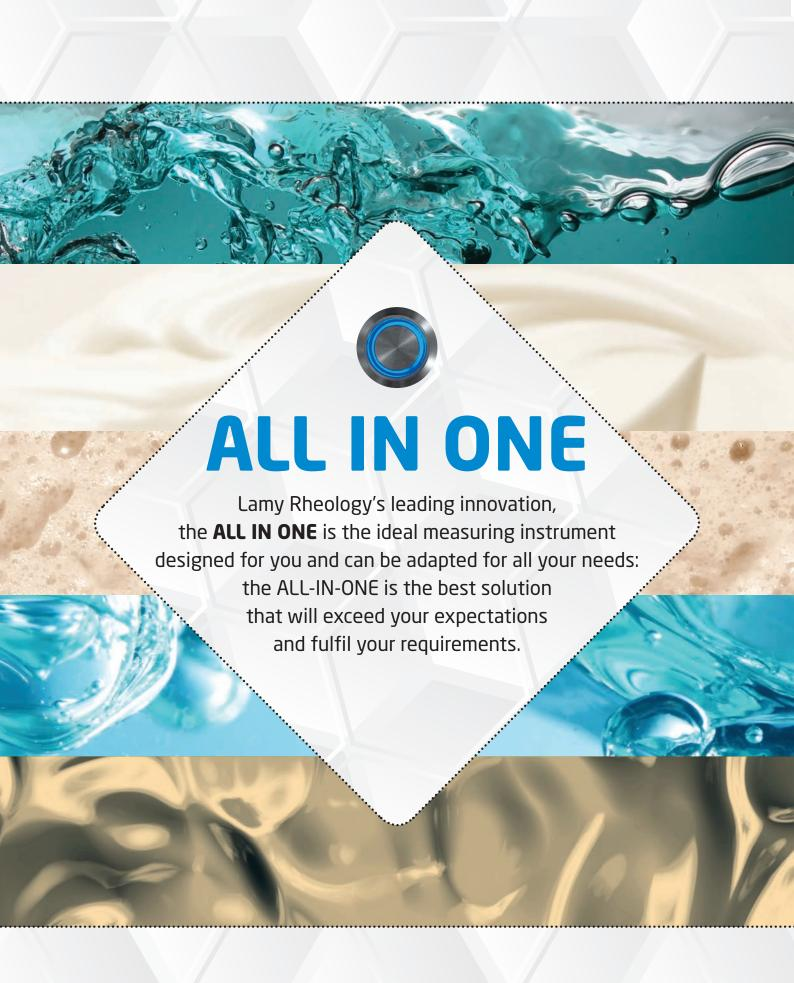
L (\rightarrow 0.0674 mNm) and R (\rightarrow 0.7187 mNm). Our new range of instruments, covering all measurement ranges, has been reviewed especially for you and developed using springless technology. Our instruments are both easy to use and reliable, thus reducing user costs considerably

RM100 TOUCH GEL TIMER VISCOMETER

YOUR PRODUCTS ARE CHANGING, LAMY RHEOLOGY CAN HELP YOU KEEP UP.

The BRAND NEW RM100 Touch Gel Timer Viscometer lets you follow how the viscosity of your resins and cross-linked products evolve, through a simple measurement led by the Visco-RM software. Discover our springless measurement principle that ensures a precise sample monitoring. Using disposable aluminium hooks and cups saves you the hassle of cleaning, allowing you to optimise your organisation and work time





Innovations in 2015



VERY INTUITIVE THANKS TO ITS SMARTLY DESIGNED TOUCH SCREEN

ALL IN ONE: INNOVATIVE INSTRUMENT FOR A WIDE RANGE OF APPLICATIONS.


GET THE **ALL IN ONE**FOR ITS
FUNCTIONALITY,
COMFORT AND
FLEXIBILITY.

Thanks to its innovative design, the ALL IN ONE is in keeping with your changing needs in terms of rheological measurements with a huge choice of varying measuring geometries: coaxial cylinders, cone-plates, plate-plates, disposable systems.

The ALL IN ONE makes use of all temperature control systems with a range of -20 °C to 300 °C: AIR-AIR Peltier Effect or fluid circulation, high-temperature electric oven. The versatility of this instrument means you can use it for all of your rheological measurement needs on fluid products ranging from very viscous to molten to pasty.

Easy to use with real-time curves displayed without needing a computer, the ALL IN ONE Rheometer will make your rheological work easier and more intuitive so you can characterise your product's behaviour and accurately determine yield stress, thixotropy and temperature-related changes to viscosity.

Turn to page 32 for more information about our new product.





B-ONE TOUCH

Viscometer and set of spindles included*



TOUCH THE VISCOSITY OF YOUR PRODUCTS -WITH YOUR FINGERS

The B-One TOUCH has a 7" touch screen and comes with a stylus. This easy-to-use screen lets you see all measurement parameters at the same time.



SPECIFICATIONS

TYPE OF INSTRUMENT	Rotating viscometer		
ROTATION SPEEDS	Unlimited number of speeds between 0.3 and 250 rpm		
TORQUE RANGE	From 0.05 to 13 mNm / From 0.005 to 0.8 mNm (LR VERSION)		
ACCURACY	+/- 1 % of the full scale		
REPEATABILITY	+/- 0.2 %		
VISCOSITY RANGE	With L1 - L4 systems: 15 - 6,000,000 mPa·s With R 2 - 7 systems: 100 - 180,000,000 mPa·s		
DISPLAY	7" Touch screen		
DISPLAY SETTINGS	Viscosity - Speed - Torque - Time - Measuring geometry - Level of sensitivity - Date/ hour - Choice of viscosity units: cP or mPa·s - Language: French/English		
SECURITY AND CONFIDENTIALITY	An "operator" function allows you to enter a username for your instrument. This user must then be identified using a 4-digit code. There is also a protected mode that locks your measurement conditions.		
SUPPLY VOLTAGE	90-240 VAC 50/60 Hz		
WHAT BENEFITS ARE THERE FOR YOU?	The B-ONE TOUCH lets you set measuring times for thixotropic products. Kinematic viscosity when your product's density is inputted.		
CARRY CASE	Optional		
DIMENSIONS AND WEIGHT Head: L180 x W135 x H250 mm / Hardened steel stand: L280 x W200 x H30 mm			

ACTIVITY DOMAINS

















Stainless steel rod: Length 500 mm / Weight: 6.7 kg

OPTIONAL MEASURING GEOMETRIES

Spindle KU 1-10: viscosity range 20 - 5000 mPa·s (40 - 140 KU)

VISCOMETERS

PORTABLE B-ONE TOUCH

PORTABLE viscometer with carry case



YOUR MEASUREMENTS CAN BE CARRIED OUT CLOSED

Designed to directly control viscosity in process tanks or manufacturing workshops without needing to be plugged in, the Portable B-One Touch guarantees over an hour of measuring time with spindles adapted to your products.

SPECIFICATIONS

TYPE OF INSTRUMENT	Rotating viscometer		
ROTATION SPEEDS	Unlimited number of speeds between 0.3 and 250 rpm		
TORQUE RANGE	From 0.05 to 13 mNm / From 0.005 to 0.8 mNm (LR VERSION)		
ACCURACY	+/- 1 % of the full scale		
REPEATABILITY	+/- 0.2 %		
VISCOSITY RANGE	3 - 180,000,000 mPa·s depending on the measuring geometry used.		
DISPLAY	7" Touch screen		
DISPLAY SETTINGS	Viscosity - Speed - Torque - Time - Measuring geometry - Level of sensitivity Date/hour - Choice of viscosity units: cP or mPa·s - Language: French/English		
SECURITY AND CONFIDENTIALITY	An "operator" function allows you to enter a username for you instrument. This user must then be identified using a 4-digit code. There is also a protected mode that locks your measurement conditions.		
SUPPLY VOLTAGE	90-240 VAC 50/60 Hz		
WHAT BENEFITS ARE THERE FOR YOU?	The Portable B-ONE TOUCH gives you with an hour of measuring time. Set measuring times for your thixotropic products. Get kinematic viscosity by inputting the density of your product.		
CARRY CASE	Included		
DIMENSIONS AND WEIGHT Head: Ø 85 mm Height: 310 mm / Box: L265 x W125 x H65 mm / Weight: 2 kg			

ACTIVITY DOMAINS



















OPTIONAL MEASURING GEOMETRIES

- Spindles L 1 4
- Spindles R 2 7
- Spindles MK DIN 1 3
- Spindles BV 1 1000
- Spindles MK-R2 to R5

(see pages 54 to 57)

VISCOMETERS

FIRST TOUCH

Viscometer with temperature sensor



PECIFICATIONS

THE FIRST TOUCH IS AVAILABLE IN LR VERSION

For your ultra-sensitive measurements, the First Touch features a torque range of 0.005 to 0.8 mNm. With this innovation you can take advantage of this resolution without the burdens of using spring technology.

TYPE OF INSTRUMENT Rotating viscometer

ROTATION SPEEDS

Unlimited number of speeds between 0.3 and 250 rpm

TORQUE RANGE

From 0.05 to 13 mNm / From 0.005 to 0.8 mNm (LR VERSION)

TEMPERATURE

The FIRST TOUCH has a PT100 sensor which indicates temperatures between $-50 \,^{\circ}\text{C}$ to $+ \,300 \,^{\circ}\text{C}$.

ACCURACY	REPEATABILITY
+/- 1 % of the full scale	+/- 0.2 %

VISCOSITY RANGE

3 - 180,000,000 mPa·s depending on the measuring geometry used.

DISPLAY

7" Touch screen

DISPLAY SETTINGS:

Viscosity - Speed - Torque - Temperature - Time - Measuring geometry Level of sensitivity - Date/hour - Choice of viscosity units: cP or mPa·s Language: French/English

SECURITY AND CONFIDENTIALITY

An "operator" function allows you to enter a username for your instrument. This user must then be identified using a 4-digit code. There is also a protected mode that locks your measurement conditions.

90-240 VAC 50/60 Hz	ANALOG OUTPUT 4 - 20 mA Torque range to be defined by user
	PRINTER CONNECTION USB Host Port

WHAT BENEFITS ARE THERE FOR YOU?

You can connect a USB printer. External control thanks to the optional VISCO RM software. The FIRST TOUCH lets you set measuring times for thixotropic products. Get kinematic viscosity by inputting the density of your product.

CARRY CASE

Optional

DIMENSIONS AND WEIGHT

Head: L180 x W135 x H250 mm Hardened steel stand: L280 x W200 x H30 mm Stainless steel rod: Length 500 mm / Weight: 6.7 kg

ACTIVITY DOMAINS



FOOD INDUSTRY



COSMETICS PHARMACEUTICALS



PAINT / INK /COATINGS



CHEMICAL / PETROLEUM PRODUCTS



CAR INDUSTRY



BUILDING MATERIALS



TEACHING

OPTIONAL MEASURING GEOMETRIES

- Spindles L 1 to 4 Spindle KU 1-10
- Spindles R 1 to 7 Spindle 75Y
- Measuring system MS DIN 1 to 3
- Measuring system MS BV 1 to 1000

RM 100 TOUCH

Universal viscometer



SPECIFICATIONS

OUR EXPERTISE ENSURES YOUR RESULTS ARE RELIABLE

You can programme your measurement methods directly using RM 100 TOUCH'S touch screen, and back up your data so you can analyse or export them.

Programs Measuring system MS-DIN 22 Speed: 17.7 s-1

TYPE OF INSTRUMENT

Rotating viscometer

ROTATION SPEEDS

Unlimited number of speeds between 0.3 and 1500 rpm

TORQUE RANGE

From 0.05 to 30 mNm / From 0.005 to 0.8 mNm (LR VERSION)

TEMPERATURE

The RM 100 TOUCH has a PT100 sensor which indicates temperatures between -50 $^{\circ}$ C to + 300 $^{\circ}$ C.

ACCURACY

+/- 1 % of the full scale

REPEATABILITY

+/- 0.2 %

VISCOSITY RANGE

1 - 540,000,000 mPa·s depending on the measuring geometry used.

DISPLAY

7" Touch screen

DISPLAY SETTINGS:

Viscosity - Speed - Torque - Temperature - Time - Measuring geometry Level of sensitivity - Date/hour - Choice of viscosity units: cP or mPa·s Language: French/English

SECURITY AND CONFIDENTIALITY

An "operator" function allows you to enter a username for you instrument. This user must then be identified using a 4-digit code.

There is also a protected mode that locks your measurement conditions.

SUPPLY VOLTAGE

90-240 VAC 50/60 Hz

ANALOG OUTPUT 4 - 20 mA

Torque range to be defined by user

PC CONNECTIONS

RS232 Port and USB

PRINTER CONNECTION

USB Host Port

WHAT BENEFITS ARE THERE FOR YOU?

Connect your RM 100 TOUCH to our temperature control systems (i.e.: EVA MS-R or DIN - PAGES 46 to 51). Memorise your measurement protocols directly on your viscometer. The RM 100 TOUCH lets you set measuring times for thixotropic products. You can connect a USB printer. External control thanks to the optional VISCO RM software.

CARRY CASE

Optional

DIMENSIONS AND WEIGHT

Head: L180 x W135 x H250 mm Hardened steel stand: L280 x W200 x H30 mm

Stainless steel rod: Length 500 mm / Weight: 6.7 kg

ACTIVITY DOMAINS



FOOD INDUSTRY



COSMETICS PHARMACEUTICALS



PAINT / INK /COATINGS



CHEMICAL / PETROLEUM PRODUCTS



CAR INDUSTRY



BUILDING MATERIALS



TEACHING

OPTIONAL MEASURING GEOMETRIES

- Spindles L 1 to 4 Spindle KU 1-10
- Spindles R 1 to 7 Spindle 75Y
- Measuring system MS DIN 1 to 3
- Measuring system MS BV 1 to 1000
- Measuring systems MS-R 1 to 5



Building APPLICATION

Measuring the viscosity of wall filler

USE

Measuring the viscosity of wall filler is often difficult: either the filler is too viscous for the instrument being used, or the geometry compounds the product during measurement. We have introduced a simple and effective technical solution for this application.

EQUIPMENT


Viscometer: **RM100 TOUCH**Measuring spindle: **MK-R4**

Software: VISCO-RM

Temperature Control System: NONE

Shear rate: 2 s-1

Temperature: room temp



METHOD

A pot of wall filler is placed directly under the RM100 TOUCH viscometer equipped with the blade spindle MK-R4. The measuring bob's height and centering are adjusted in the sample and the time function starts being measured at a shear rate of 2 s-1 for 30 seconds, to check that the measurement is stable and consistent.

RESULTS

Measurement is instantaneous and gives a viscosity of 347 Pa·s at 2 s-1. The measured torque corresponds to 8% of the RM100 TOUCH's measurement range; this leaves a large margin of working on more viscous products in the same conditions.

The spindle does not remove any product during rotation, the measurement is stable throughout the shear time.

It is therefore possible to easily measure products as complex in terms of texture as mortar, and other primers.



Do not hesitate to get in touch with us for more information: Phone: +33 (0)4 78 08 54 06 / contact@lamyrheology.com

Chemical APPLICATION

Kinetics viscosity / Temperature on resins

USE

Measuring the changes in resins' dynamic viscosity over a range of temperatures from 70 to 105°C and comparing them.

EQUIPMENT

Viscometer: RM100 TOUCH

Measuring system: MS-C with disposable aluminium cups

Software: VISCO-RM

Temperature Control System: four RT-1

Shear rate: 50 s-1

Plage de Température : 70-105°C

METHOD

Set the sample contained in cup C at a temperature of 70°C for 10 minutes in the RT-1 oven:

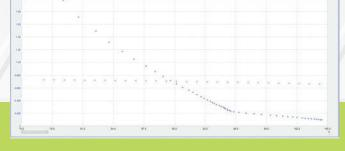
The measurement consists of increasing the temperature of the RT-1 oven from 70°C to 105°C, and measuring viscosity based on times of 10 minutes, using the VISCO-RM software which leads the RM100 TOUCH viscometer at a shear rate of 50 s-1.

The resulting curve shows changes in kinetics viscosity based on temperature.

Comparing several products by superimposing the curves will show the ability of the products to withstand significant changes in temperature in terms of their viscosity.



RESULTS



Resin A is sensitive to changes in temperature: it is very fluid at high temperatures >95°C, but becomes very viscous when it cools down, passing from 200 mPa·s at 95°C to 2000 mPa·s at 78°C. Resin B however, responds completely differently, with a relatively stable viscosity, in this temperature range, of around 700 mPa·s.

Depending on the usage temperature of these resins, their viscosity could be completely inverted:

A is much more viscous than B up to 85°C, and B become more viscous than A upwards of 95°C.

For both resins to be used in a risk-free way, they must be worked with at 90°C.

Do not hesitate to get in touch with us for more information: Phone: +33 (0)4 78 08 54 06 / contact@lamyrheology.com

VISCOMETERS

PORTABLE RM 100 TOUCH

Universal PORTABLE viscometer with carry case



SAVE YOUR DATA OF MEASUREMENTS ON SITE

Carry out measurements directly while being produced and save your results on a USB stick thanks to the Portable RM 100 Touch.

PECIFICATION

TYPE OF INSTRUMENT

Rotating viscometer

ROTATION SPEEDS

Unlimited number of speeds between 0.3 and 1500 rpm

TORQUE RANGE

From 0.05 to 30 mNm / From 0.005 to 0.8 mNm (LR VERSION)

TEMPERATURE

The Portable RM 100 TOUCH has a PT100 sensor which indicates temperatures between -50 $^{\circ}$ C to + 300 $^{\circ}$ C.

ACCURACY	REPEATABILIT
+/ 1 % of the full scale	: ±/ 0 2 %

VISCOSITY RANGE

1 - 540,000,000 mPa·s depending on the measuring geometry used.

DISPLAY

7" Touch screen

DISPLAY SETTINGS:

Viscosity - Speed - Torque - Temperature - Time - Measuring geometry Level of sensitivity - Date/hour - Choice of viscosity units: cP or mPa·s Language: French/English

SECURITY AND CONFIDENTIALITY

An "operator" function allows you to enter a username for your instrument. This user must then be identified using a 4-digit code.

There is also a protected mode that locks your measurement conditions.

 ANALOG OUTPUT 4 - 20 mA Torque range to be defined by user
PRINTER CONNECTION USB Host Port

WHAT BENEFITS ARE THERE FOR YOU?

The Portable RM 100 TOUCH gives you with an hour of measuring time. Save your measurement protocols directly on your viscometer. The Portable RM 100 TOUCH lets you set measuring times for thixotropic products. You can connect a USB printer. External control thanks to the optional VISCO RM software.

CARRY CASE

Included

DIMENSIONS AND WEIGHT

Head: Ø 85 mm Height: 310 mm / Box: L265 x W125 x H65 mm / Weight: 2 kg



ACTIVITY DOMAINS



FOOD INDUSTRY



COSMETICS PHARMACEUTICALS



PAINT / INK /COATINGS



CHEMICAL / PETROLEUM PRODUCTS



BUILDING MATERIALS

OPTIONAL MEASURING GEOMETRIES

- Spindles L 1 to 4 Spindle KU 1-10
- Spindles R 1 to 7 Spindle 75Y
- Measuring system MS DIN 1 to 3
- Measuring system MS BV 1 to 1000
- Measuring systems MS-R 1 to 5



RM 100 TOUCH GEL TIMER



*Also available in temperature control version from room T° to 200°C.

OF YOUR RESINS AND SCALABLE PRODUCTS

The RM 100 TOUCH GEL TIMER is ideal for monitoring viscosity changes in your products up to a solid state.

PECIFICATIONS

TYPE OF INSTRUMENT

Rotating viscometer / gel timer

ROTATION SPEEDS

Unlimited number of speeds between 0.3 and 1500 rpm

TORQUE RANGE

From 0.05 to 40 mNm

TEMPERATURE

The RM 100 TOUCH GEL TIMER has a PT100 sensor which indicates temperatures between -50 °C to + 300 °C.

ACCURACY

+/- 1 % of the full scale

REPEATABILITY

+/- 0.2 %

VISCOSITY RANGE

100 - 5,000,000,000 mPa·s depending on the speed used.

DISPLAY

7" Touch screen

DISPLAY SETTINGS:

Viscosity - Speed - Torque - Temperature - Time - Measuring geometry Level of sensitivity - Date/hour - Choice of viscosity units: cP or mPa·s Language: French/English

SECURITY AND CONFIDENTIALITY

An "operator" function allows you to enter a username for your instrument. This user must then be identified using a 4-digit code.

There is also a protected mode that locks your measurement conditions.

SUPPLY VOLTAGE

90-240 VAC 50/60 Hz

ANALOG OUTPUT

4 - 20 mA

Torque range to be defined by user

PC CONNECTIONS

RS232 Port and USB

PRINTER CONNECTION

USB Host Port

WHAT BENEFITS ARE THERE FOR YOU?

Take advantage of the external control of your RM 100 TOUCH GEL TIMER thanks to the VISCO RM software INCLUDED Use of disposable cups.

CARRY CASE

Optional for measuring head only

DIMENSIONS AND WEIGHT

Head: L180 x W135 x H250 mm Stand for GEL TIMER: L280 x W200 x H630 mm/ Weight: 15 kg



ACTIVITY DOMAINS



PAINT / INK / COATINGS



CHEMICAL / PETROLEUM PRODUCTS



BUILDING MATERIALS



FOOD INDUSTRY

OPTIONAL ACCESSORIES AVAILABLE

 Disposable aluminium cups (set of 100) - Ref. 700010



 Stainless Steel wire gel timer measuring hook 316l (set of 100) Ref. 700011

VISCOMETERS

RM 100 TOUCH CP 2000

Cone-Plate Viscometer with cone included*



CONE PLATE VISCOMETER THAT ADAPTS TO YOUR PRODUCTS CONSTRAINTS

If you find your products difficult to clean or you have small quantities of samples. choose the RM 100 TOUCH + CP 2000.

TYPE OF INSTRUMENT

Cone-plate rotating viscometer

ROTATION SPEEDS

Unlimited number of speeds between 0.3 and 1500 rpm

TORQUE RANGE

From 0.05 to 30 mNm

TEMPERATURE

Cone Plate stand CP2000: 5 to 80 °C through Peltier effect Cone Plate stand CP2000H: room temperature to 300 °C through electric heating.

ACCURACY

+/- 1 % of the full scale

REPEATABILITY

+/- 0.2 %

VISCOSITY RANGE

5 - 8,000,000 mPa·s depending on the cone used.

DISPLAY

7" Touch screen

DISPLAY SETTINGS:

Viscosity - Speed - Torque - Temperature - Time - Measuring geometry Level of sensitivity - Date/hour - Choice of viscosity units: cP or mPa·s Language: French/English

SECURITY AND CONFIDENTIALITY

An "operator" function allows you to enter a username for your instrument. This user must then be identified using a 4-digit code.

There is also a protected mode that locks your measurement conditions.

4 - 20 mA

SUPPLY VOLTAGE

90-240 VAC 50/60 Hz for both supplies

PC CONNECTIONS

RS232 Port and USB

PRINTER CONNECTION

Torque range to be defined by user

ANALOG OUTPUT

USB Host Port

WHAT BENEFITS ARE THERE FOR YOU?

Measure viscosity with a sample of less than 1ml. Quick warming and cleaning. Save your measurement protocols directly on your viscometer. The RM 100 TOUCH lets you set measuring times for thixotropic products. You can connect a USB printer. External control thanks to the optional VISCO RM software.

CARRY CASE

Optional for measuring head only

DIMENSIONS AND WEIGHT

Head: L180 x W135 x H250 mm

Stand for CP 2000: L300 x W490 x H630 mm

Weight: 22 kg



ACTIVITY **DOMAINS**



PAINT / INK / COATINGS



CHEMICAL / PETROLEUM **PRODUCTS**

OPTIONAL MEASURING GEOMETRIES

*See table CP1 on page 59



RM100 i TOUCH RM100 L TOUCH

Industrial viscometer or on the production line

THE RM 100 L TOUCH CAN BE INSTALLED DIRECTLY ON YOUR PRODUCTION LINES; ITS MAGNETIC COUPLING PRINCIPLE PROVIDES THE PERFECT SEAL.

THE RM 100 I TOUCH GUARANTEES INDUSTRIAL MEASUREMENTS IDENTICAL TO IN A LABORATORY IN IMMERSION TANKS.

ACTIVITY DOMAINS



FOOD INDUSTRY



COSMETICS PHARMACY



PAINT / INK / COATINGS



CHEMICAL / PETROLEUM PRODUCTS



BUILDING MATERIALS





THE DISTANCE BETWEEN MEASURING HEAD AND THE BOX BEING FROM 5 TO 15 METERS, THE RM 100 I TOUCH AND THE RM 100 L TOUCH FIT PERFECTLY TO YOUR VARIOUS LOCATIONS. BOTH INSTRUMENTS HAVE A 4.20 MA ANALOG SIGNAL THAT MEANS YOUR MEASUREMENTS CAN BE CONTINUOUSLY MONITORED.

OPTIONAL MEASURING GEOMETRIES

RM100 i TOUCH

- SpindlesL 1 to 4
- Spindles R 1 to 7
- Measuring system MS DIN 1 to 3
- Measuring system MS BV 1 to 1000
- Measuring system FANN R1-B1
- Measuring system MS-R 1 to 5

RM100 L TOUCH

- Bobs MK-24 / MK-30 / MK-31 / MK-2015
- Installation cell CD75 / LD75 / CD50 / LD100 / CD25

	RM 100 i TOUCH	RM 100 L TOUCH			
TYPE OF INSTRUMENT	Rotating viscometer in immersion tank	Rotating viscometer on the production line			
ROTATION SPEEDS	Unlimited number of speeds between 0.3 and 1500 rpm	Unlimited number of speeds between 5 and 600 rpm			
TORQUE RANGE	From 0.05 to 20 mNm				
TEMPERATURE	The RM 100 i TOUCH can be equipped with an optional PT100 sensor which indicates temperatures between -50°C to + 300°C.	An external PT 100 sensor can be connected to the RM 100 L TOUCH for readings between -20°C to 100°C (sensor not included).			
ACCURACY		+/- 1 % of the full scale			
REPEATABILITY	+/-	+/- 0.2 %			
VISCOSITY RANGE	1 - 540,000,000 mPa·s 1 - 500,000 mF depending on the measuring geometry. depending on the measur				
DISPLAY	7" Touch screen				
DISPLAY SETTINGS	Viscosity - Speed - Torque - Time - Measuring geometry - Level of sensitivity Temperature (if sensor connected) - Date/hour - Choice of viscosity units: cP or mPa·s Language: French/English				
SECURITY AND CONFIDENTIALITY	An "operator" function allows you to enter a username for your instrument. This user must then be identified using a 4-digit code. There is also a protected mode that locks your measurement conditions.				
SUPPLY VOLTAGE	90-240 VAC 50/60 Hz				
ANALOG OUTPUT	4 - 20 mA / Torque ran	ge to be defined by user			
PC CONNECTIONS	RS232 Po	ort and USB			
PRINTER CONNECTION	USB Host Port				
WHAT BENEFITS ARE THERE FOR YOU?	Save your measurement protocols directly on your viscometer. You can connect a USB printer. External control thanks to the optional VISCO RM software.	Carry out your rheological curves continuously on your production line. No disassembly required for the RM 100 L TOUCH during the cleaning phases of your production lines			
DIMENSIONS AND WEIGHT	Head: Diameter 85 mm Height 180 mm Box: L120 x W145 x H261mm Weight: 3 kg	Head: Diameter 85 mm Height 312 mm Box: L120 x W145 x H261mm Weight: 4 kg			



RM 200 TOUCH

Universal rheometer with carry case

THE 7" COLOUR
TOUCH SCREEN
PROVIDES COMFORT
TO YOUR WORK AND
GIVES A CLEAR VIEW
OF METHODS AND
TEST RESULTS.



SEE YIELD RATES AND THIXOTROPY VALUES DIRECTLY ON YOUR RM 200 TOUCH RHEOMETER.

ACTIVITY DOMAINS



CAR INDUSTRY



TEACHING



CHOCOLATE



FOOD INDUSTRY



COSMETICS PHARMACY



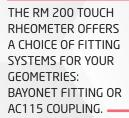
PAINT / INK / COATINGS



CHEMICAL / PETROLEUM PRODUCTS



BUILDING MATERIALS





RM200 TOUCH BAYONET FITTING

- Spindles L 1 to 4
- Spindles R 1 to 7
- Measuring system CHOCOLATE MS-C
- Measuring system MS DIN 1 to 3
- Measuring system MS-R 1 to 5
- Measuring system MS BV 1 to 1000

RM200 TOUCH ACC 115

 Find the AC115 measuring geometries on page 58.

RHEOLOGY: A BREEZE! -

Carry out your flow curves directly on your RM200 TOUCH rheometer, without needing to be connected to a computer, for precise quality control that is both simple and effective.

\sim
Z
0
\Box
A
Ü
H
\widetilde{H}
Д
S

TYPE OF INSTRUMENT	Rotating rheometer with imposed speeds Gradient début 2 s-1 Gradient début 2 s-1				
ROTATION SPEEDS	Unlimited number of speeds between 0.3 and 1500 rpm				
TORQUE RANGE	From 0.05 to 30 mNm / From 0.005 to 0.8 mNm (LR VERSION) From 0.05 to 40 mNm (AC 115 VERSION)				
TEMPERATURE	The RM 200 TOUCH has a PT100 sensor which indicates temperatures between -50 °C to + 300 °C.				
ACCURACY	+/- 1 % of the full scale				
REPEATABILITY	+/- 0.2 %				
VISCOSITY RANGE	1 - 540,000,000 mPa·s depending on the measuring geometry used.				
DISPLAY	7" Touch screen				
DISPLAY SETTINGS	Viscosity - Speed - Torque - Temperature - Time - Measuring geometry Level of sensitivity - Date/hour - Choice of viscosity units: cP or mPa·s Language: French/English				
DISPLAY SETTINGS IN FLOW MODE	Plastic Viscosity - Yield Value - Thixotropy - Choice of model: Newton - Bingham - Casson - Ostwald				
SECURITY AND CONFIDENTIALITY	An "operator" function allows you to enter a username for your instrument. This user must then be identified using a 4-digit code. There is also a protected mode that locks your measurement conditions.				
SUPPLY VOLTAGE	90-240 VAC 50/60 Hz				
ANALOG OUTPUT	4 - 20 mA / Torque range to be defined by user				
PC CONNECTIONS	RS232 Port and USB				
PRINTER CONNECTION	USB Host Port				
WHAT BENEFITS ARE THERE FOR YOU?	Save your flow curves and calculate your rheological parameters directly without needing a computer. Choose your attachment system tailored to your product constraints. Connect your RM 200 TOUCH to our temperature control systems (e.g.: EVA MS-R or DIN - PAGES 46 to 51). The RM200 TOUCH lets you set measuring times for thixotropic products. You can connect a USB printer. External control thanks to the optional RHEOMATIC P software. Achieve kinematic viscosity by inputting the density of your product.				
CARRY CASE	Included				
DIMENSIONS AND WEIGHT	Head: L180 x W135 x H250 mm / Hardened steel stand: L280 x W200 x H30 mm / Stainless steel rod: Length 500 mm / Weight: 6.7 kg				

RHEOMETERS

Cosmetic APPLICATION

Rheology of "Baby" and "Adult" Shampoo

USE

Cosmetic products have different rheological behaviours depending on how they were formulated and on their use. A comparison of two different shampoos, i.e. Baby and Adult as in this example, is characteristic of this.


EQUIPMENT

Rheometer: **RM200 TOUCH**Measuring system: **MS-R3**Software: **Rheomatic-P**

Temperature Control: EVA MS-R New Design

Shear rate range: 0.5 to 200 s-1

Temperature: 23°C



METHOD

After quickly warming the MS-R3 cup with EVA MS-R New Design at 23°C, a flow curve from 0.5 to 200 s-1 is created from the Rheomatic-P software. The resulting flow curve shows the influence of shear rate on a product's viscosity. When the shear stress curve (Tau = f(D)) is a straight line through 0, the product is Newtonian and if the rheological profile is a curve, viscosity decreases under the effect of speed, the product is shear-thinning.

RESULTS

These two samples clearly show that "Baby" shampoo keeps the same viscosity whatever shearing it suffers, while "Adult" shampoo comes out of the bottle with a texture that is 4 times more viscous, becoming more fluid as soon as it is used, up to a viscosity that is 20 times lower than "Baby" shampoo, which will obviously be less requested.

The target audience of the two products being different, each of their requested profiles is suitable to their use.




Do not hesitate to get in touch with us for more information: Phone: +33 (0)4 78 08 54 06 / contact@lamyrheology.com

Food industry APPLICATION

Choosing the best spindle to analyze yoghurt

USE

Non-blended set yoghurt has a gelified texture at rest which can be a problem during viscosity measurements using cylindrical spindles. This study shows the impact of choosing a measuring system to analyze such a product. A flow curve in geometric mode enables the rheological behaviour of this product to be viewed from 0 to 100 s-1 with a very slow shear rate progression. The aim is to determine the best geometry for which the product will not "break" when the speed is increased.



EQUIPMENT

Rheometer:

RM200 TOUCH

Measuring system:

MS-DIN13 and MK-VANE 6P

Software:

Rheomatic-P

Temperature Control:

none

Shear rate range:

from 0.1 to 100 s-1

Temperature: 17.5°C

The curves obtained for the same yoghurt with the two spindles results in some

significant differences:

With the VANE 6 blades, the rising curve reflects the "gel" rupturing, characteristic of non-blended yoghurt, and the descending curve presents a Casson-type shear-thinning profile, with a YV of 13 Pa and a plastic viscosity of 360 mPa·s, which reveals its behaviour in the mouth.

With the 13-system, the rising curve is flat and shear stress seems to decrease when shear rate increases. In addition, the Casson correlation is not as good on the descending curve (R = 0.721 against 0.988 for the "VANE" measurement).

In conclusion, this study shows the importance of choosing the right geometry based on the nature of the product to be measured. In this case, the VANE 6 Blades stops the sample from compounding and lets the shear to be spread through the product.

Do not hesitate to get in touch with us for more information: Phone: +33 (0)4 78 08 54 06 / contact@lamyrheology.com

METHOD

As soon as it is removed from the refrigerator, the yoghurt is delicately placed into the DIN1 cup, then a shear rate ramp of 0.1 to 100 s-1 is carried out according to a logarithmic progression. Correlation of the Casson Model up to 100 s-1 means that it can be determined if the product responds to shearing all along the curve or not.



RHEOMETERS

ALL IN ONE

High-Performance Versatile Rheometer



TRACK YOUR PRODUCT'S RHEOLOGICAL CURVES **DIRECTLY ON YOUR** RHEOMETER.

THE ALL IN ONE RHEOMETER INCORPORATES TEMPERATURE CONTROL SYSTEMS FROM -20 TO +300 °C.

ACTIVITY DOMAINS



CAR **INDUSTRY**



TEACHING



CHOCOLATE



FOOD INDUSTRY



COSMETICS **PHARMACY**



PAINT / INK / COATINGS



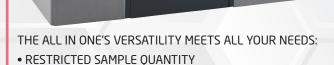
CHEMICAL / **PETROLEUM PRODUCTS**



BUILDING **MATERIALS**

OPTIONAL **MEASURING GEOMETRIES**

- MS-DIN35
- MS-DIN 26
- MS-DIN 15
- MK-CP 2020
- MK-CP 4020
- MK -PP 40
- MK-PP 20



PRODUCTS CONTAINING CHARGES OR AERATED PRODUCTS

MEASUREMENTS AT HIGH TEMPERATURES

• HIGH SHEAR RATE.

11111

1111

EASE OF LISING, THE ALL IN ONE			
IS MADE FOR YOUR R&D MEASUREMENTS			
NS	TYPE OF INSTRUMENT	Rotating rheometer with coaxial cylinders, cone-plate and high-temperature systems	
SPECIFICATIONS	ROTATION SPEEDS	0.1 to 1500 rpm	
	TORQUE RANGE	From 0.01 to 40 mNm	
	TEMPERATURE	From 5 to 80 °C +/- 0,2 °C with Peltier Air- From -20 to 120 °C Peltier Liquid as per th of the connected bath (not included) From room temperature to 300 °C with Hig	
S	TOROUE RESOLUTION	0.001 mNm	

TYPE OF INSTRUMENT	Rotating rheometer with coaxial cylinders, cone-plate and high-temperature systems		
ROTATION SPEEDS	0.1 to 1500 rpm		
TORQUE RANGE	From 0.01 to 40 mNm		
TEMPERATURE	From 5 to 80°C +/- 0,2°C with Peltier Air-Air From -20 to 120°C Peltier Liquid as per the temperature of the connected bath (not included) From room temperature to 300°C with High-temperature oven		
TORQUE RESOLUTION	0.001 mNm		
SHEAR RATE RANGE	0.01 to 20000 s-1 depending on geometry used		
VISCOSITY RANGE	1 - 540,000,000 mPa·s depending on the measuring geometry used.		
DISPLAY	7" Touch screen		
DISPLAY SETTINGS	Viscosity - Speed - Torque - Temperature - Time - Measuring geometry Level of sensitivity - Date/hour - Choice of viscosity units: cP or mPa·s Language: French/English		
DISPLAY SETTINGS IN FLOW MODE	Flow curve - Plastic Viscosity - Yield Value - Thixotropy - Choice of model: Newton - Bingham - Casson - Ostwald		
SECURITY AND CONFIDENTIALITY	An "operator" function allows you to enter a username for your instrument. This user must then be identified using a 4-digit code. There is also a protected mode that locks your measurement conditions.		
SUPPLY VOLTAGE	90-240 VAC 50/60 Hz		
ANALOG OUTPUT	4 - 20 mA / Torque range to be defined by user		
PC CONNECTIONS	RS232 Port and USB		
PRINTER CONNECTION	USB Host Port		
WHAT BENEFITS ARE THERE FOR YOU?	See your flow curves without a computer. Save your flow curves and calculate your rheological parameters directly without needing a computer. AC265 coupling ensures an easy and safe connection. Wide range of measurement geometries with coaxial cylinders, cone-plates, plate-plates and Vane for a single hardware environment. You can connect a USB printer. External control thanks to the optional RHEOMATIC P software.		
DIMENSIONS AND WEIGH	T L460 x W335 x H700 mm / Weight: 28 kg		

Chocolat APPLICATION

Chocolate rheology according to the IOCCC standard

USE

Method for measuring Plastic Viscosity and Yield Value on coating chocolates at 40°C, as per the IOCCC standard.

EQUIPMENT

Rheometer: ALL IN ONE

Measuring system: MS-C or MS-DIN35

Software: Rheomatic-P

Temperature Control: Peltier AIR-AIR

Shear rate range: 5 to 50 s-1

Temperature: 40 °C



METHOD

Set the sample contained in cup C or DIN35 at a temperature of 40°C for 15 minutes, in the Peltier Air-Air temperature control system; this system does not use water. The IOCCC F/1973 standard recommends a Step by Step curve from 5 to 50 s-1 at 40°C +/- 0.1°C. The resulting curve is then modelled according to the CASSON or CHOCOLATE model in order to calculate: YV (Yield Value in Pa) and Plastic Viscosity (in Pa·s) which are characteristic of shear-thinning fluids, i.e. with yield stress.

RESULTS

Example of measurement on milk chocolate:

T°C = 39.9°C

YV = 9.3 Pa

Plastic viscosity (CASSON) = 1.42 Pa·s

Correlation coefficient: R = 1,000

Do not hesitate to get in touch with us for more information: Phone: +33 (0)4 78 08 54 06 / contact@lamyrheology.com



Coating APPLICATION

Acrylic and oil-based paint rheology

USE

Acrylic and oil-based paints have different rheological properties and identifying their behavior based on shear rate means their formulations can be perfected so that users still find them easy to use and so that the product does not drip.

EQUIPMENT

Rheometer: ALL IN ONE

Measuring system: MS-DIN35

Software: Rheomatic-P

Temperature Control System: Peltier AIR-AIR

Shear rate range: 0.5 to 1000 s-1

Temperature: 23 °C



METHOD

After quickly warming the MS-DIN35 cup using a temperature control system integrated in the Air-Air Peltier Effect at 23°C, a flow curve from 0.5 to 1000 s-1 is started using the Rheomatic-P software.

The resulting rheogram shows the influence of shear rate on a product's viscosity.

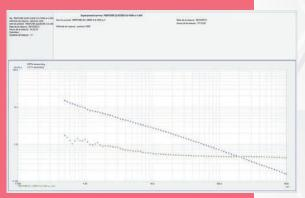
The speed curve tracks the changes in viscosity from being taken out of the pot (D < 2 s-1) up to a shear rate similar to that of application (1000 s-1) and thus can compare the products quickly and efficiently.

RESULTS

Oil-based paint has a relatively flat profile; its viscosity does not change much between rest state and application. The viscosity of acrylic paint, 6 times higher at rest, becomes a lot more fluid under shearing and becomes 3 times more fluid than oil-based at 1000 s-1. This shear-thinning behaviour ensures easy application

and guarantees good structure at rest, symbolised by the product's yield stress which is an indication of its drip-resistance.

Do not hesitate to get in touch with us for more information: Phone: +33 (0)4 78 08 54 06 / contact@lamyrheology.com



RHEOMETERS

LS400 TOUCH

Ultra-Sensitive Rheometer



LS400 TOUCH'S SPECIAL FEATURE IS TO STUDY SUBSTANCES AT LOW SHEAR RATES AND LOW SHEAR STRESS, WHICH PREVENTS THE PRODUCT'S MOLECULAR STRUCTURE FROM BEING DAMAGED.

USES LOW SAMPLE QUANTITIES 1 ML FOR MS 2T2T AND 0.5 ML

> THE LS400 TOUCH RHEOMETER WAS DESIGNED ACCORDING TO THE COUETTE PRINCIPLE AND IS DEDICATED TO LOW VISCOSITY ON SMALL VOLUMES.

OPTIONAL MEASURING GEOMETRIES



Stainless steel MS-LS 11

	Ra	L	Filling	VISCOSITY	Shear rate
	mm	mm	volume	RANGE	range
5.5	6	8		from 0.04 to 2000 mPa·s	



Titanium MS-LS 2T2T

				VISCOSITY RANGE	Shear rate range
5.5	6	20	l ml	from 0.018 to 1000 mPa·s	from 0.13 to 131 s-1

A RHEOMETER WITH — EXTREME SENSITIVITY

We recommend placing the LS400 TOUCH on a very stable stand or on an anti-vibration table (optional).

PECIFICATIONS

ACCURACY

TYPE OF INSTRUMENT Rotating rheometer following the COUETTE principle.

ROTATION SPEEDS Unlimited number of speeds between 0.1 and 100 rpm

TOROUE RANGE From 0 to 0.006 mNm

+/- 2 % of the torque value

TORQUE RANGE From 0 to 0.006 mNm

TEMPERATUREThe LS400 TOUCH is warmed up through liquid circulation from 10 to 60°C and has a Pt100 sensor (bath not included)

.....

VISCOSITY RANGE 0.018 - 6,000 mPa·s depending on the measuring geometry used

DISPLAY 7" Touch screen

DISPLAYViscosity - Speed - Torque - Temperature - Time - Measuring geometry **SETTINGS**Level of sensitivity - Date/hour - Choice of viscosity units: cP or mPa·s

Language: French/English

SECURITY ANDAn "operator" function allows you to enter a username for your instrument. **CONFIDENTIALITY**This user must then be identified using a 4-digit code. There is also a protection

This user must then be identified using a 4-digit code. There is also a protected mode that locks your measurement conditions.

SUPPLY VOLTAGE 90-240 VAC 50/60 Hz

ANALOG OUTPUT 4 - 20 mA

PC CONNECTIONS RS232 Port and USB

PRINTER CONNECTION USB Host Port

WHAT BENEFITS ARE THERE FOR YOU?

Measure your very-low viscosity products (water-solvents) with a maximum volume of 1ml at low shear rates. The LS400 TOUCH has a large 7" colour touch screen which allows comfortable use and optimal viewing of measurements. Storage of your measuring methods. Data can be backed up and exported using a USB key. Lets you set measuring times for thixotropic products. External control thanks to the optional RHEOMATIC LS software. Get kinematic viscosity by inputting the density of your product.

DIMENSIONS AND WEIGHT L300 x W500 x H600 mm / Weight: 21 kg

ACTIVITY DOMAINS




FOOD INDUSTRY



CHEMICAL / PETROLEUM PRODUCTS



BLOOD / WATER / SOLVENTS / POLYMERS





TEXTURE ANALYZER

TEX'AN TOUCH

Texture Analyzer with 7" colour screen




TEMPERATURE, THE TEX'AN TOUCH GIVES YOU PRECISE AND RELIABLE **RESULTS THANKS TO ITS PT100 SENSOR**

> TEX'AN TOUCH'S 7 " TOUCH SCREEN ENABLES PERFECT AND INSTANT VIEWING OF THE CURVES FROM YOUR SENSORY TESTS.

> > THE TEX'AN TOUCH IS IDEAL FOR YOUR CONSISTENT, ELASTIC AND ADHESIVE PRODUCTS. THERE ARE DIFFERENT OPERATING MODES AVAILABLE TO YOU:

- COMPRESSION,
- TRACTION,
- RELAXATION.
- TPA CYCLE.



CHOOSE THE MOST SUITABLE PROBE FOR YOUR PRODUCTS AND TESTS

Contact us to determine the shape, material and size of probes to use on your TEX'AN TOUCH. We offer a wide range of solutions to meet standards (i.e. Bloom Test) and existing internal methods.



SPECIFICATIONS

TYPE OF INSTRUMENT	Texture Analyzer operating in Compression and Traction
CHOICE OF SENSORS	20 N (2 kg), Resolution 0.008 N (0.8 g) 50 N (5 kg), Resolution 0.02 N (2 g) 200 N (20 kg), Resolution 0.08 N (8 g) 500 N (50 kg), Resolution 0.20 N (20 g)
ACCURACY	+/- 0.05 % of the full scale
SPEED RANGE	From 0.1 to 10 mm/s +/-0.2 %
MOTION	Height: 200 mm / Resolution: 0.05 mm
TEMPERATURE	The TEX'AN TOUCH has a Pt100 sensor to measure your sample's temperature from -20 to 120 °C
DISPLAY	7" Touch screen
DISPLAY SETTINGS	Force - Speed - Distance - Temperature - Time - Measuring probe - Level of sensitivity Date/hour - Choice of force units: gram or Newton - Language: French/English
SECURITY AND CONFIDENTIALITY	An "operator" function allows you to enter a username for your instrument. This user must then be identified using a 4-digit code. There is also a protected mode that locks your measurement conditions.
SUPPLY VOLTAGE	90-240 VAC 50/60 Hz
PC CONNECTIONS	RS232 Port and USB
PRINTER CONNECTION	USB Host Port
WHAT BENEFITS ARE THERE FOR YOU?	Integrated adjustable turntable: diam. 160 mm. Table for attaching inserts: 120 x 220 mm. Available Operating Modes: Compression – Relaxation – Traction – TPA Cycle – Penetrometry and relative compression mode also. Large selection of probes available and custom probes can be made with choice of material, shape and size according to your criteria. The TEX'AN TOUCH has a large 7" colour touch screen which allows comfortable use and optimal viewing of measurements. Storage of your measuring methods. Data can be backed up and exported using a USB key. External control thanks to the optional TEX'AN DRIVE software.
DIMENSIONS AND WEIGHT	L300 x W500 x H600 mm Weight: 21 kg

ACTIVITY DOMAINS




FOOD INDUSTRY



COSMETICS PHARMACY





TEXTURE ANALYZER

Pharmacopoeia APPLICATION

BLOOM test on gelatine

USE

Measuring gel power using a compression test or BLOOM value, allows gel consistency to be quantified, in a simple and perfectly defined way according to European pharmacopoeia.

EQUIPMENT

Texture Analyzer: TEX'AN TOUCH 20 N

Probe: BLOOM cylinder (diameter: 12.7 mm)

Software: TEX'AN Drive (optional)

Temperature recording: **Pt100**Compression speed: **0.5 mm/s**

Compression distance: 4 mm

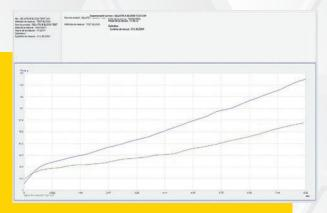


METHOD

After the gel is made, in a bottle of 59mm diameter (+/- 1mm) and 85mm height, start compression at 0.5 mm/s for 4 mm of penetration with the Bloom cylinder at the centre. Maximum Force (Fmax) measured and expressed in grams is the consistency of the gel.

RESULTS

The Force=f(time) curve is traced, if the TEX'AN TOUCH is led through the software and the Fmax value for each sample is measured. In manual mode, the Fmax is automatically displayed on the TEX'AN TOUCH screen after measurement finishes. In this example, the Fmax values range from 88g to 142g for gel B. This quick and easy method means the consistency of gelified or pasty products can be differentiated easily.



Do not hesitate to get in touch with us for more information: Phone: +33 (0)4 78 08 54 06 / contact@lamyrheology.com

Cosmetic APPLICATION

Complete texture of styling gel

USE

CRT (Compression-Relaxation-Traction) Tests measure the Consistency, Elasticity and Adhesiveness of a product. It enables relevant parameters to be selected to define a product's texture, and which will be related to its hardness, cohesion, and adhesiveness or free-running nature.

EQUIPMENT

Texture Analyzer:

TEX'AN TOUCH 50 N

Probe:

25 mm Cylinder

Software:

TEX'AN Drive

Temperature recording:

Pt100

Compression speed:

1 mm/s

Compression distance:

10 mm

Relaxation time:

20 sec

Traction speed:

2 mm/s



METHOD

A test of 3 consecutive phases is carried out: Compression followed by a Relaxation phase without movement where the reaction force (elastic thrust) of the sample is measured, then the probe is lifted while the fluid's Traction force is measured, indicating its adhesiveness.

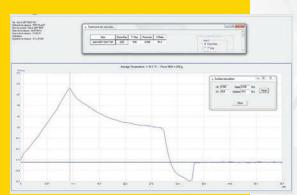
ESULTS

The 3 phases are identified on the curve Force =f(time) The calculated parameters are:

- Fmax = 253g which is the product's consistency in terms of defined compression (probe and distance)
- % Relaxation = 51% which is inversely proportional to the product's elasticity
- Fmin = -70 g which reflects the traction or adhesion force of the product on the probe when it is brought out of the sample.

It will therefore be easy to compare and rank different textures of products according to their response curve and the quantified values of these parameters.

Do not hesitate to get in touch with us for more information: Phone: +33 (0)4 78 08 54 06 / contact@lamyrheology.com



TEXTURE ANALYZER





SETTING

TEMPERATURE CONTROL

©EVA MS-DIN

Operational with the MS-DIN measuring geometries*



USE YOUR FIRST TOUCH, RM 100 TOUCH OR RM 200 TOUCH** IN CONJUNCTION WITH EVA MS-DIN TO ACHIEVE THERMOSTATIC MEASUREMENT RESULTS OF YOUR SAMPLES.

ECIFICATIONS

TYPE OF INSTRUMENT

Temperature control system by PELTIER effect for the MS-DIN ISO 3219 measuring system

TEMPERATURE

From 12 to 65 °C +/- 0.2 °C

DIGITAL DISPLAY

Setup and real temperature of the EVA system

SUPPLY VOLTAGE

90-240 VAC 50/60 Hz

DIMENSIONS AND WEIGHT

L300 x W490 x H570 mm / Weight: 16 kg

ACTIVITY DOMAINS















OPT FOR HIGH PERFORMANCE BY PELTIER EFFECT WITHOUT LIQUID FOR QUICKLY HEATING AND COOLING YOUR SAMPLES.





Operational with the MS-R2 to R5 measuring geometries*

THE EVA MS-R SYSTEM CAN ACCOMMODATE 2 INSTRUMENTS** ALLOWING YOU TO FULLY OPTIMISE YOUR WORKSPACE.

WITH THE EVA MS-R SYSTEM, YOU HAVE THE OPTION OF HAVING 9 SAMPLES ON THE PELTIER THERMOSTATED PLATE.

TYPE OF INSTRUMENT

Temperature control system by PELTIER effect for the MB-2 and MB-3 measuring cup

TEMPERATURE

From 17 to 45 °C +/- 0.2 °C

DIGITAL DISPLAY

Setup and real temperature of the EVA system

90-240 VAC 50/60 Hz

DIMENSIONS AND WEIGHT

L300 x W490 x H570 mm / Weight: 15 kg

ACTIVITY DOMAINS





















* Optional, page 55. ** Instruments sold separately.

TEMPERATURE CONTROL

EVA LR

Working with measuring spindles R-1 to R-7* and L-1 to L-4*



EVA LR WORKS WITH FIRST TOUCH, RM 100 TOUCH OR RM 200 TOUCH**.

CHOOSE THE EVA LR SYSTEM FOR QUICK SETTING OF TEMPERATURES FOR A 600 ML BEAKER (STANDARD ASTM/ISO 2555).

TYPE OF INSTRUMENT

Temperature control system by PELTIER effect for the 600-ml measuring beaker (standard ASTM/ISO2555)

TEMPERATURE

From 15 to 45 °C +/- 0.2 °C

DIGITAL DISPLAY

Setup and real temperature of the EVA system

SUPPLY VOLTAGE

90-240 VAC 50/60 Hz

DIMENSIONS AND WEIGHT

L300 x W490 x H570 mm / Weight: 16 kg



SIMPLE AND EFFICIENT TEMPERATURE REGULATION SYSTEM BY PELTIER EFFECT WITH DIGITAL DISPLAY.

ACTIVITY DOMAINS













THAM CONTING PANA CONTING PANA CONTING PEROLES PEROLES



Electric high-temperature oven

THE RT-1 HIGH-TEMPERATURE OVEN CAN ACCOMMODATE YOUR FIRST TOUCH, RM 100 TOUCH OR RM 200 TOUCH*.

ECIFICATION

TYPE OF INSTRUMENT

Electric oven for measuring geometries MS-DIN, MS-C, and MS-C with disposable cups

TEMPERATURE

Room temperature to 300 °C +/- 0.2°C

DIGITAL DISPLAY

Setup and real temperature of the RT-1 system

SUPPLY VOLTAGE

90-240 VAC 50/60 Hz

DIMENSIONS AND WEIGHT

Box L140 x W260 x H120 mm Oven Diameter 180 mm x Height 220 mm Weight: 16 kg







PODES.



OUR PRACTICAL SOLUTION TO AVOID CLEANING:

DISPOSABLE CUPS.

GET THE RT-1 OVEN BECAUSE OF ITS LOW-COST EFFICIENCY.

^{*} Instruments sold separately.



TEMPERATURE CONTROL



High temperature electric oven with viscometer centring and adjustment

WINCOMPTER

WHITE ALL PROPERTY AND ALL P

PAIR YOUR FIRST TOUCH, RM 100 TOUCH OR RM 200 TOUCH*
TO THE RT-3 HIGH TEMPERATURE OVEN AND CARRY OUT
YOUR MEASUREMENTS WITH PRECISION.

THE STRUCTURE OF THE RT-3 OVEN PROVIDES PERFECT CENTERING AND IMMERSION THAT PROMOTES THE USE OF CONE-PLATE GEOMETRIES SUCH AS COAXIAL CYLINDERS.

IFICATIONS

TYPE OF INSTRUMENT

Electric oven for measuring geometries MS-RT II B, C or D with disposable cups or Cone-Plate Geometries

TEMPERATURE

Room temperature to 300 °C +/- 0.2°C

DIGITAL DISPLAY

Setup and real temperature of the EVA system

SUPPLY VOLTAGE

90-240 VAC 50/60 Hz

DIMENSIONS AND WEIGHT

Box L140 x W260 x H120 mm Stand: L240 x W284 x H655 mm Weight: 20 kg



THE RT-3 OVEN USES ALUMINIUM DISPOSABLE CUPS MB-B, C OR D. ITS TECHNICAL QUALITY SPECIFICATIONS MAKE THE RT-3 SYSTEM THE BENCHMARK OF

HIGH-TEMPERATURE SYSTEMS.







CHEMICAL PEROLES.

^{*} Instruments sold separately.



Peltier effect Cone Plate stand*



THE CP-1 CONE-PLATE STAND GIVES YOU THE OPTION OF PAIRING IT WITH YOUR FIRST TOUCH, RM 100 TOUCH OR RM 200 TOUCH**.

TYPE OF INSTRUMENT

Cone-Plate stand with temperature control by Peltier effect without circulating fluid

TEMPERATURE

From 5 to 80°C +/- 0,2 °C with Peltier Air-Air Peltier Liquid Option: from -20 to 120 °C depending on the temperature of the connected bath (not included)

DIGITAL DISPLAY

Setup and real temperature of the CP-1 system

SUPPLY VOLTAGE

90-240 VAC 50/60 Hz

DIMENSIONS AND WEIGHT

L300 x W490 x H570 mm Weight: 16 kg

ACTIVITY DOMAINS






EMCAL PETROLEUS
PROUCES
PRINCIS
PRINCI

CONTROLLING BY PELTIER EFFECT WITHOUT LIQUID CIRCULATING THE CP-1 CONE-PLATE STAND IS DEDICATED TO RHEOLOGICAL MEASUREMENTS NEEDING QUICK CHANGES TO TEMPERATURE OR WITH SMALL SAMPLE QUANTITIES.

* Optional geometries, page 59. ** Instruments sold separately.

TEMPERATURE CONTROL





MS-DIN/ISO 3219

Coaxial cylinders measuring system*

^{*} Each component (spindles, tubes and caps) can be purchased and used separately according to your user requirements and your products.

	NAME	REF	DIM. (mm)	VOL (mL)	VISCOSITY RANGE
	MK-R1	114425	W 93	-	1 - 40 mPa·s
	MK-R2	114426	W 46	-	40 - 700 mPa·s
	MK-R3	114427	W 23	-	300 - 4,000,000 mPa·s
	MK-R4	114428	W 20	-	2,500 - 24,000,000 mPa·s
	MK-R5	114429	Ø5	15-25	10,000 - 510,000,000 mPa·s
	MB-1 cup	114308	Ø 98	12-18	-
	MB-2 cup	114311	Ø 54	12-18	-
	MB-3 cup	114314	Ø 36	-	-
	ST-R centring device	114436	C	entring ups 1, 2, 3	-
	N°1 centring disk	114437	c	entring :up B-1	-
	MS-R 1-5 in case	111949	Con sy:	nplete stem	1 - 510,000,000 mPa·s

^{*} Measuring system suitable for measuring the viscosity of heterogeneous products. Standard geometry for cosmetics, the food industry and paint.

R-L/ISO 2555 Measuring spindles in stainless steel 316 L*

NAME	REF	DIM. (mm)	VOL (mL)	VISCOSITY RANGE		
L-1 spindle	111010	Ø 18.80 - L 65.1	600	15 - 20,000 mPa·s		_
-2 spindle	111011	Ø 18.72 - L 6.86	600	50 - 100,000 mPa·s		
L-3 spindle	111012	Ø 12.60 - L 1.78	600	200 - 400,000 mPa·s		
L-4 spindle	111013	Ø 3.20 - L 31	600			_
Axis R 1-6 ithout disc	111000	Threaded axis	-	-		_
R-1 Disc	111001	Ø 56.26	600	3 - 450,000 mPa·s	R-1 disc	•••
R-2 Disc	111002	Ø 46.93	600	15 - 1,750,000 mPa·s		À
R-3 Disc	111003		600	30 - 4,400,000 mPa·s		
R-4 Disc	111004	Ø 27.30	600	60 - 8,800,000 mPa·s		
R-5 Disc	111005	Ø 21.14	600	120 - 17,600,000 mPa·s		
	111006	Ø 14.62	600	260 - 42,600,000 mPa·s		1
	111007	Ø 3.20	600	1000 - 156,000,000 mPa·s	—	
Axis L-R	111008	Adaptation axis	-	-	<	
		"VANE" Measurin	g spind	iles		
Vane 72	120017	Ø 21.67 - L 43.38	-	50 - 500,000 mPa·s		_
/ane 73	111108	Ø 12.67 - L 25.35	-	250 - 25,000,000 mPa·s		1
Vane 74	1111115	Ø 5.89 - L 11.76	-	2,500 - 250,000,000 mPa·s		0
(6 Blades	111105	W 22	-	100 - 20,000,000 mPa·s		T
	,,,,,,,,,,,,,,,,,,,,,,,,,,,,,,,,,,,,,,,	: KREBBS" Measuri	ng spir	ndles		
IK-KU 1-10	111100	W 53.98	250	20 - 5,000 mPa·s 40 - 140 KU	←	
MK-75Y	111103	W 42.88	250	100 - 50,000 mPa·s	•	
	"F#	NN R1B1" Measu	ring sp	pindles		
MK-R1B1	119001	Ø 34.49	-	2 - 800,000 mPa·s		
						_

^{*} These measuring spindles are intended for measuring viscosity in a 600 mL beaker. This system allows measurements according to the standard ASTM/ISO 2555.

MS-BV 1-1000 Measuring system using spindles in stainless steel 316 L*

	NAME	REF	DIM. (mm)	VOL (mL)	VISCOSITY RANGE
	BV 1-100 AXIS	117102	-	-	-
<u>a</u>	BV centring device	117202	-	-	-
	BV Disc n°1	117001	Ø 45	120	2 - 500,000 mPa·s
•	BV Disc n°10	117010	Ø 40	120	20 - 5,000,000 mPa·s
•	BV Disc n°100	117100	Ø 20	120	200 - 45,000,000 mPa·s
11	BV 1000 Axis	117101	Ø 4	120	2,000 - 510,000,000 mPa·s
	150-ml glass beaker	117150	Ø 50-52	150	-
	MS TI Tube	118001	Ø 50	150	-

^{*} This system allows viscosity to be measured quickly and economically.

MS-C CHOCOLAT

Coaxial cylinders measuring system*

NAME	REF	DIM. (mm)	VOL (mL)	VISCOSITY RANGE
МК-С	116002	Ø 13.60	-	50 - 17,000,000 mPa·s
	116001	Ø 20	20	Fluid chocolate
	112932	Ø 32.50	-	Viscous chocolate
	116004	Ø 20	20	Viscous chocolate
	116005	-	-	-
EVA 100	T950100	-	-	Thermostatisation cell by Peltier Effect for C Cup and DIN

^{*} Standardised by IOCCC for testing chocolate rheology as per the Casson method.

MEASURING GEOMETRIES

AC 115 Coaxial cylinders and cone-plate measuring system

	:	:		
NAME	REF	DIM. (mm)	VOL.(mL)	VISCOSITY RANGE
MK-DIN 145	112504	Ø 45	-	3 - 900,000 mPa·s
MK-DIN 125	112503	Ø 25	-	5 - 5,000,000 mPa·s
MK-DIN 114	112502	Ø 14	-	15 - 30,000,000 mPa·s
MK-DIN 108	112501	Ø8	-	80 - 150,000,000 mPa·s
MB-DIN 145T Cup	112512	Ø 48.50	100	-
MB-DIN 125T Cup	112511	Ø 27.50	20	-
MB-DIN 114T Cup	112510	Ø 15	5	-
MB-DIN 108T Cup	112509	Ø 8.50	2	-
MK-MS0	112702	Ø 46.50	-	1 - 28,000 mPa·s
MS-0 Cup	112701	Ø 50	20	-
мк-с	112525	Ø 13.60	-	50 - 50,000,000 mPa·s
MK-C2	112550	Ø 17.60	-	20 - 20,000,000 mPa·s
MK-C4	112552	Ø 19	-	2 - 900,000 mPa·s
МВ-С Сир	112524	Ø 20	20	-
	Cones fo	r AC115 mou	inting sys	tem
MK-CP 2020	432020	Ø 20 α 2°	0.075	100 - 13,000,000 mPa·s
MK-CP 4020	434020	Ø 40 α 2°	0.60	15 - 1,500,000 mPa·s
MK-CP 5020	435020	Ø 50 α 2°	1.15	10 - 1,000,000 mPa·s
MK-CP 2005	432005	Ø 20 α 0.5°	0.018	40 - 3,000,000 mPa·s
MK-CP 5005	435005	Ø 50 α 0.5°	0.30	3 - 250,000 mPa·s
	MK-DIN 145 MK-DIN 125 MK-DIN 114 MK-DIN 108 MB-DIN 145T Cup MB-DIN 125T Cup MB-DIN 108T Cup MK-MS0 MS-0 Cup MK-C2 MK-C2 MK-C4 MB-C Cup MK-C4 MB-C Cup MK-CP 2020 MK-CP 5020 MK-CP 2005	MK-DIN 145 112504 MK-DIN 125 112503 MK-DIN 114 112502 MK-DIN 108 112501 MB-DIN 145T Cup 112512 MB-DIN 114T Cup 112510 MB-DIN 108T Cup 112702 MS-0 Cup 112702 MK-C2 112550 MK-C2 112550 MK-C4 112552 MB-C Cup 112524 Cones for MK-CP 2020 432020 MK-CP 4020 434020 MK-CP 5020 435020 MK-CP 2005 432005	MK-DIN 145 112504 Ø 45 MK-DIN 125 112503 Ø 25 MK-DIN 114 112502 Ø 14 MK-DIN 108 112501 Ø 8 MB-DIN 145T Cup 112512 Ø 48.50 MB-DIN 125T Cup 112511 Ø 27.50 MB-DIN 108T Cup 112509 Ø 8.50 MK-MS0 112702 Ø 46.50 MK-O Cup 112701 Ø 50 MK-C 112525 Ø 13.60 MK-C2 112550 Ø 17.60 MK-C4 112522 Ø 19 MB-C Cup 112524 Ø 20 MK-CP 2020 432020 Ø 20 α 2° MK-CP 4020 434020 Ø 40 α 2° MK-CP 5020 435020 Ø 50 α 2° MK-CP 2005 432005 Ø 20 α 0.5°	MK-DIN 145 112504 Ø 45 - MK-DIN 125 112503 Ø 25 - MK-DIN 114 112502 Ø 14 - MK-DIN 108 112501 Ø 8 - MB-DIN 145T Cup 112512 Ø 48.50 100 MB-DIN 125T Cup 112511 Ø 27.50 20 MB-DIN 108T Cup 112510 Ø 15 5 MB-DIN 108T Cup 112702 Ø 46.50 2 MK-MSO 112701 Ø 50 20 MK-Cup 112701 Ø 50 20 MK-C 112525 Ø 13.60 - MK-C2 112550 Ø 17.60 - MK-C4 112552 Ø 19 - MB-C Cup 112524 Ø 20 20 MK-CP 2020 432020 Ø 20 α 2° 0.075 MK-CP 4020 434020 Ø 40 α 2° 0.60 MK-CP 5020 435020 Ø 50 α 2° 1.15 MK-CP 2005 432005 Ø 20 α 0.5° <t< td=""></t<>



High temperature measuring system

	NAME	REF	DIM. (mm)	VOL (mL)	VISCOSITY RANGE
	MK-RT II B	112570	Ø 30	-	10 - 5,500,000 mPa·s
	MK-RT II C	112572	Ø 13.60	-	50 - 27,500,000 mPa·s
	MK-RT II D	112573	Ø 7.50	-	2,000 - 500,000,000 mPa·s
	MB-B Aluminium Cup	114318	Batch of 100	70	-
	MB-C Aluminium Cup	114306	Batch of 100	20	-
	MB-D Aluminium Cup	114319	Batch of 100	8	-
0	B ring	112611	-	-	-
	C Insert	112612	-	-	-
(D insert	112614	-	-	-
(KP insert	112613	-	-	-
•============	KP RT 2020 Cone	312020	Ø 20 α 2°	0.075	100 - 8,000,000 mPa·s
	KP RT 5020 Cone	315020	Ø 50 α 2°	1.14	10 - 1,000,000 mPa·s



Cone-Plate measuring system



NAME	REF	REF DIM. (mm)		VISCOSITY RANGE
MK-CP 2005	422005	Ø 20 mm α 0.5°	0.018	40 - 2,000,000 mPa·s
MK-CP 2445	422445	Ø 24 mm α 0.45°	0.030	20 - 2,000,000 mPa·s
MK-CP 2020	422020	Ø 20 mm α 2°	0.075	100 - 8,000,000 mPa·s
MK-CP 4005	424005	Ø 40 mm α 0.5°	0.150	5 - 300,000 mPa·s
MK-CP 4020	424020	Ø 40 mm α 2°	0.60	15 - 1,000,000 mPa·s

MEASURING GEOMETRIES





CUSTOMER SERVICES

CHECKS-CALIBRATIONS AND MAINTENANCE

Guaranteed smooth running of your instruments.



Planned calibration and preventive maintenance, carried out by our trained and certified technicians, are essential to guarantee your instruments run smoothly so that productivity is increased and reliable, accurate measurements are obtained.

So you can benefit from our technicians' experience, we offer:

- Calibration with validation certificates
 (assessment of your device and free quote within 48 hours),
- · Annual maintenance contract on your site,
- Provision of verification oils,
- Tests according to your conditions of use.

Calibration oils available in sizes 100 - 250 - 500 ml.

SILICONE OIL	NOMINAL VISCOSITY
Oil 5 mPa·s	5 mPa·s to 23°C
Oil 50 mPa·s	50 mPa·s to 23°C
Oil 100 mPa·s	100 mPa·s to 23°C
Oil 500 mPa·s	500 mPa·s to 23°C
Oil 750 mPa·s	750 mPa·s to 40°C
Oil 1000 mPa·s	1000 mPa·s to 23°C
Oil 5000 mPa·s	5000 mPa·s to 23°C





ALL OF OUR
INSTRUMENTS
ARE GUARANTEED FOR
2 YEARS



TRAINING

Four values to meet your training needs

LAMY RHEOLOGY understands these challenges and the ongoing support requirements of our customers. Our team brings you in-depth expertise and a comprehensive training offer targeting the following 4 key values, which are essential in every laboratory and industrial environment in the world.

- **AVAILABILITY:** our engineers will propose regular visits so you can optimise your products and they will help you set the perfect measurement conditions.
- PERFORMANCE: our instruments are demonstrated using your samples to help you choose the right equipment for your needs.
- COMPLIANCE: IQ procedures are complied with: a technician will take charge of documenting the installation so that you can start using your equipment immediately. OQ Procedures: verification that results are obtained from the first measurement by ensuring that the equipment meets specifications in the given environment.
- **EXPERTISE:** rheology training sessions applied in the business: understand and explain physical phenomenon revealed by the rheological behavior and texture analyses of your formulations.



BECAUSE UNDERSTANDING
EACH AND EVERY ONE
OF OUR CUSTOMERS
MEANS WE CAN MEET
EVERYONE'S EXPECTATIONS!

CUSTOMER SERVICES

RHEOLOGY KNOWLEDGE

Dynamic viscosity: n (Eta)

It is defined by the NEWTON equation: and quantify measurement of internal friction of fluid. His determination needs to apply to the fluid a Shear rate (D), and to measure the resistant Shear stress (T) to this rotation.

Shear rate: $D(\gamma)$

is the shearing which subjected by the product in the application. It is known for measurement geometries with small gap. It is not the speed of rotation of the bob (in rpm!).

Either a sheared fluid, by a laminar move (dV), between two parallel plates with a surface (S) and separate by a distance dx.

Shear stress: τ (Tau)

There is the shearing force (F), with which the sample answers to the shear rate (D), divided by the contact surface (S).

Rheology:

There is the « science » of « flow ».

Associated physical measurements, realised with the hand of Rheometers, enables the visualisation of the behaviour of the product in various flow, temperature and time conditions.

Rotating viscometer:

a - With coaxial cylinders

The fluid is sheared between two coaxial cylinders, with radius Ri and Ra and a length L, by a laminar move which are breaking down in multi-layer with different angular speed from 0 (for the layer in contact with the fixed cylinder) to ω 0 (for the layer in contact with the rotating bob). The relative move of layers towards others give, a shear rate D and one Shear stress τ .

By imposing ω_0 and measuring M, the resisting torque to this rotation, we calculate D and τ according :

Ri

 δ = Ra / Ri Ri / Ra \rightarrow 0.92 Shear stress:

 $T_{rep} = (1 + \delta^2 / 2 \delta^2) * (M / 2\pi LRi^2)$ Shear rate:

 $D_{rep} = \omega * (1 + \delta 2) / (\delta 2 - 1)$

Rq: The determination of D is possible only if the gap is small. (i.e. DIN / ISO 3219 Standard).

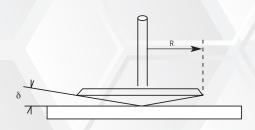
Rheograms:

displayed curves of the flow behaviour of a fluid.

The curves $\tau = f(D)$ enables, by adapted fitting, the access to direct related parameters with the application.

b- With Cone-Plate:

The fluid is placed between a Plate and a Cone with angle δ (< 3°). The cone, maintained to a constant speed induce a laminar shearing move. In those conditions, τ and D are constant in the gap, according:



Shear stress / Shear rate $T = 3M / 2\pi R^3 / D = \omega / arc \delta$

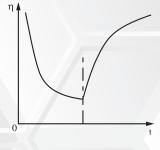
Rq : You would be vigilant on the sample volume including in the gap, because the great influence of the radius R on the τ value!

TYPE	NEWTONIAN	PSEUDO-PLASTIC	PLASTIC
Description	A sample is named newtonian when his viscosity stay constant, whatever the shear rate is. lit is not necessary to define exactly the shear rate for the measurement. Just the temperature is important.	One pseudo-plastic sample has a viscosity which decrease when the shear rate increase: This flow behaviour is due to the molecules form and to their internal structure.	One sample presents a plastic behaviour, when his viscosity decrease when the shear rate increase, but from one original shear stress upper than 0, called YIELD VALUE (Tau 0), shear stress under which the product doesn't flow. It behave like a solid body.
Rheogram	Newton $\eta = \operatorname{tg} \alpha$	Ostwald $\tau = K* D^n$ ou n<1	Bingham τ_0 τ_0 $\tau = \tau_0 + \eta_{\omega} * D$ τ_0 τ_0 τ_0 τ_0 $\tau_0 + \sqrt{\tau_0 + \sqrt{\eta_{\omega}}} \sqrt{D}$
Viscosity	0		
Examples	Water: 1 mPa.s to 20° C Oils: 150 to 400 mPa.s (motor) 300 to 800 mPa.s (gears) Mercury: 1,5 mPa.s Gas: 0,01 to 0, 02 mPa.s	Coating, Varnish, Cosmetics, Mineral Suspensions	Toothpaste, Ointment, Grease, All very concentrated suspensions

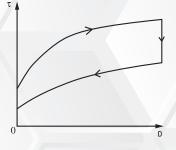
The thixotropy

One thixotropic product is a sample for which the variation of viscosity in function of shear rate is associated to a variation trough the time.

Owe talk about Thixotropy or Rheopexy, with the condition of REVERSIBLE Transformations: frozen or solidification.



Time of shearing Rest Time



Rheogram of thixotropic sample

Causes of thixotropy:

- Molecular structure
- « Château de cartes » with layers
- Particules mixing
- Ball loose Package...

CUSTOMER SERVICES

GLOSSARY

Adhesiveness: is the sticky power of a product. It is measured during a tension phase in texture analysis, by the negative force measured and also by the surface under the base line.

ASTM: American Society of Testing Materials. American organisation in charge of creating ASTM standards.

BINGHAM: model of rheological flow behaviour, characteristic of plastic products (shear-thinning with yield stress).

CASSON: model of rheological flow behaviour, allows the precise determination of non-linear plastic product's yield stress.

Centipoise (cP): measuring unit of dynamic viscosity in the MKSA system; equivalent to mPa·s in the SI system.

Coaxial cylinders: one cylinder with cap contains the product (cup) and one cylinder of a smaller size and another cylinder rotates inside (measuring bob) and imposes shear rate (D) known in the sample. (see DIN Standard).

Cone-plate: measuring geometry composed of one plate on which the product to be measured is placed and a low-angle cone (2° max), which shears the sample.

Consistency: notion of force with which a product resists compression. Quantified in texture analysis by Maximum Force that is measured during a compression phase.

Couette principle: principle of rheometer function in which the cup or the lower plate turns or oscillates, and the measuring bob or cot or upper plate measures torque. This principle lets you separate the part deforming the sample from the part that measures.

D (or γ): shear rate actually subject to the fluid to be measured, expressed as s-1.

Dilatancy: increase of viscosity with the effect of rotation speed.

DIN: German Original Standard, specifying measuring geometries at a defined shear rate. Became ISO 3219.

Elasticity: Ability of a sample to recover its initial state after having been deformed. Inversely proportional to the relaxation % in texture analysis tests.

ETA (I), Dynamic Viscosity): quantifies a fluid's internal frictions; determined by the rotating principle: torque resistant to rotation; expressed in Pa·s.

K: consistency coefficient according to the Ostwald model; it shows a product's viscosity at 1 s-1.

KREBBS Unit: viscosity measuring unit obtained with a KU110 measuring bob, at 200 rpm.

M (mNm): measured torque in response to the rotation of the measuring bob, based on the product's viscosity.

Measuring bob (spindle): element immersed in fluid which rotates and measures the resistant torque of a product, according to the Searle principle.

Measuring geometry: set of spindles and cups or cones and plates used to measure viscosity. It enables, if well defined, to control the shear rate (D) subjected by the product.

N: rotation speed of motor, in rpm, which generates a shear rate (D) which depends on the measuring geometry used.

n: behaviour index of the Ostwald model; shows shear-thinning character of a product.

NEWTON: model of rheological behaviour model, characterising fluids for which only temperature has an influence on viscosity.

OSTWALD: model of rheological behaviour, characterising pseudoplastic products: shear-thinning without yield stress

Pa·s: official measuring unit, in the SI system, of dynamic viscosity (Eta). For fluid products, mPa·s (=cP) is used. i.e.: Water viscosity at 20°C = 1 mPa·s. Peltier (effect): electric thermostatisation system through a quick exchange of calories between two plate elements.

Plastic: for a fluid with a viscosity that decreases linearly or not under the effect of increasing speed, and that has a non-zero yield rate.

Plate-plate: measuring geometry composed of a plate on which the product to be measured is placed and another upper rotative plate, which shears the sample, inserted into an adjustable gap (h).

Poise (P): measuring unit of dynamic viscosity in the MKSA system; equivalent to 0.1 Pa·s in the SI system.

Pseudo-plastic: for a fluid with a viscosity that decreases under the effect of increasing speed, and that does not have a non-zero yield rate (flows with gravity).

PT100: temperature sensor, indicating a sample's temperature.

Rheogram: flow curve obtained by a continuous ramp (or steps) of shear rates, it allows you to see a fluid's rheological behaviour.

Rheology: science of flow studying the deformation properties of fluids under various factors.

Rheometer: a measuring instrument for studying a fluid's flow behaviour.

Rheopexy: increase of viscosity over time, independent of speed.

s-1: unit of shear rate (D) that the sample is subject to in a defined geometry.

Sensorial analysis: series of sensorial tests: touch, taste and visual tests carried out by a panel of people who state the texture of a product and its acceptability according to predefined criteria.

Tau (τ, **Shear stress**): force by unit of surface with which the fluid responds to rotations; directly comes from measured torque and from the surface of the measuring bob used; express in Pa.

Texture: set of physical properties of a solid or pasty product, qualitatively characterised by sensorial analysis; mainly covers the notions of consistency, elasticity and adhesiveness.

Thermostatisation: maintenance of and setting of a sample's temperature; requires accessories such as baths, cryostats, thermostating cells.

Thixotropy: reversible decrease in viscosity, dependant on shear time and not on speed.

Viscometer: rotating measuring instrument that enables dynamic viscosity (Eta) to be measured, at one rotation speed (N) or a defined shear rate (D).

V (Kinematic Viscosity): measure of internal resistance of a fluid; determined by flow principle. It includes the gravity of fluid, expressed in Stokes or cSt.

Yield stress (T0): minimum force under which the fluid has a solid behaviour.

DISTRIBUTORS



DOWNLOAD
OUR CATALOGUE
www.lamyrheology.com

CONTACT US:

contact@lamyrheology.com

Phone: +33 (0)4 78 08 54 06

Fax: +33 (0)4 78 08 69 44



INSTRUMENTS

T. +34 *943 82 00 82*

info@neurtek.com

www.neurtek.com